

COACH MODEL :	All VanHool Coaches with Eberspacher Pre Heater units.
DATE :	10/24/2019
SUBJECT :	Pre Heater Diagnostics

Espar Pre-Heaters require special diagnostic tools and software to use when maintaining the Espar heater. Without using the proper diagnostic tools it is very difficult to properly diagnose any concerns with the heater. Software for this diagnostics can be downloaded from this link. http://www.eberspaecher-na.com/

There are 2 parts you will need to perform this diagnostics functions that can be ordered from ABC Parts. Diagnostics ABC-15072 and ABC-14452



Interlink cable to connect ISO adapter to the heater and coach.

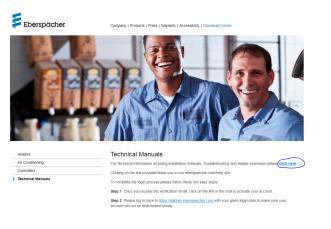
Note: You must have both parts to diagnose the Pre-Heater

Espar Diagnostics software can be dowloaded from the Espar website for No charge. www.eberspaecher-na.com/ You must register on the website to receive access to download the software. Once you sign in, Select Dealer area, Then downloads. Scroll down to Software and select the software labled Filename: s4v4-e.exe.

Step 1: Select click here to register

USB adapter to

communicate with computer.



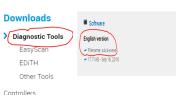
Email:
abc-companies.com
New customer? Create an account now.
Password:
Forgot your password?
Log in

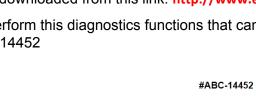
Step 3: Select Dealer Area and Downloads in the drop box.

Eberspächer	Products   Installation information	Dealer area   Service
Customer enquiry		
Status	Date from	Date to
Please select	✓	
Please select Name	E-Mail	

Step 4: Select Downloads and diagnostic tools. Scroll down to software to download. Filename: s4v4-e.exe

Step 2: Sign in





#1915

СНТ