

SERVICE BULLETIN SB1266

ADDRESSEES	: Owners and operators of coaches listed under 'Application'	
VEHICLE MODEL	: TX40-TX45	
SYSTEM/SUBSYSTEM	: 9.6 Occupant protection systems – Driver seat belt	
BULLETIN TYPE	: Safety Recall NHTSA 14V-304	
DATE	: September 05th, 2014	
SUBJECT	: Driver seat belt assembly – To modify attachment to B-pillar	
TERMS & CONDITIONS	: Refer to the warranty section further in this Bulletin.	

APPLICATION:

The recall campaign, subject of this Bulletin is applicable to following units:

Model	VIN
TX40	41200 → 41208
TX45	41100 → 41169
	41175
	41180
	41182→ 41191
	41193 → 41195
	41261

DESCRIPTION:

- 1. Van Hool has determined that the driver seat belt assembly may not be properly secured to the B-pillar anchorage on the vehicles listed above. The cap screws securing the driver seat belt to the anchorage points on the B-pillar may come loose.
- 2. On the vehicles listed above, it is necessary to modify the attachment of the driver seat belt to the anchorage points on the B-pillar. This modification will properly secure the driver seat belt to the B-pillar. For this purpose, a new attachment kit has been made available. Refer to the procedure in this Service bulletin for fitting instructions. The terms and conditions of the campaign have been detailed in the warranty section.

MATERIAL:

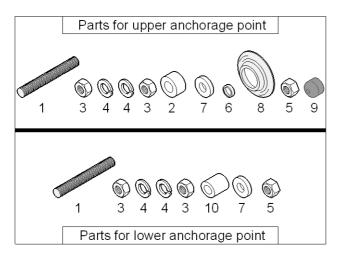


Figure 1: Attachment kit (VH11426606)

VH reference	Description	Qty	Position in figure 1		
	Parts for upper anchorage point				
11420671	Threaded rod 7/16-20 UNF; length 3.35"	1	1		
92105480	Distance bushing 1" OD, 1/2" ID; length 0.55"	1	2		
10898447	Hexagonal nut 7/16-20 UNF	2	3		
660636600	Spring washer M12	2	4		
11417798	Self-locking nut 7/16-20 UNF	1	5		
11420672	Pivoting bushing 0.55" OD, 0.43" ID; length 0.4"	1	6		
660628815	Flat washer 1"	1	7		
11423607	Cover	1	8		
10666305	Nut cap	1	9		
	Part for lower anchorage point				
11420671	Threaded rod 7/16-20 UNF; length 3.35"	1	1		
10898447	Hexagonal nut 7/16-20 UNF	2	3		
660636600	Spring washer M12	2	4		
11417798	Self-locking nut 7/16-20 UNF	1	5		
660628815	Flat washer 1"	1	7		
11420670	Distance bushing 1" OD, 1/2" ID; length 0.87 in	1	10		

Material will be shipped free of charge on a per unit basis.

PROCEDURE: To install the new attachment kit

1. General:

• Job technician's qualifications/expertise: automotive

2. Special tools, equipment or services:

This job requires the use of:

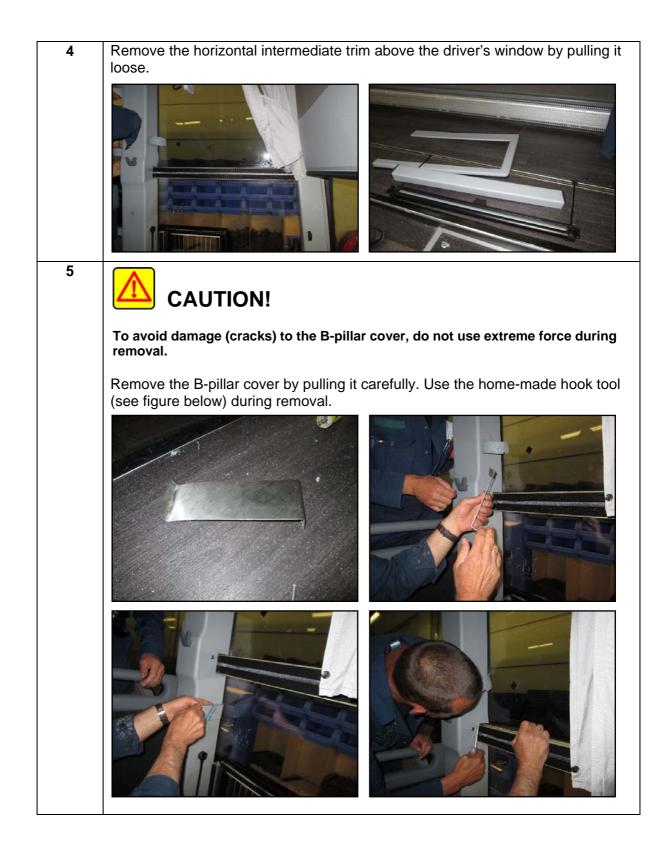
- a 1 1/16 in. crows foot socket
- a home-made hook tool (see further on in the text)
- a hammer and wedge
- a 1 1/8 in. dia. hole saw

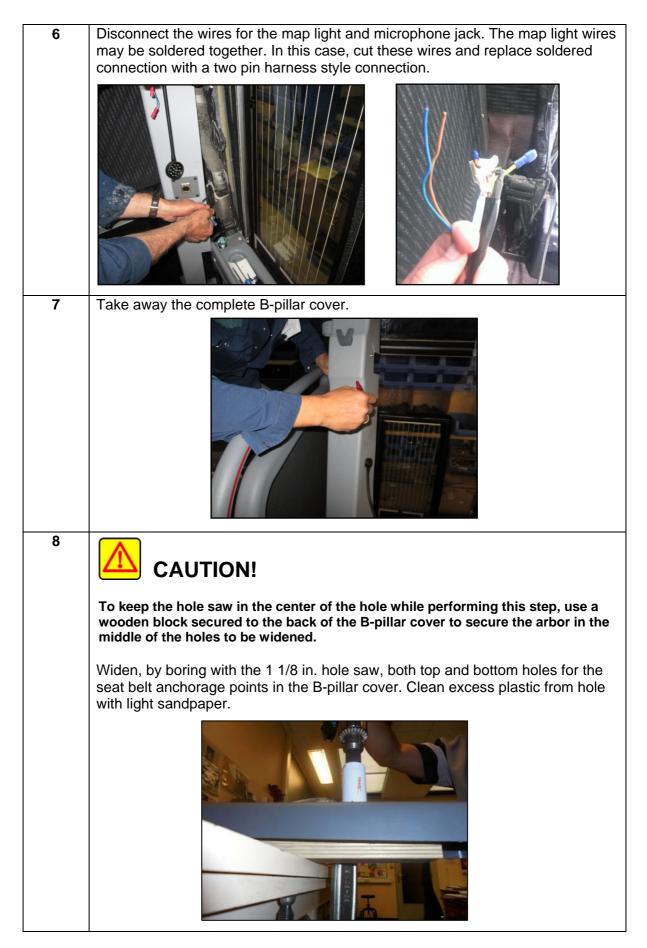
3. Preparations:

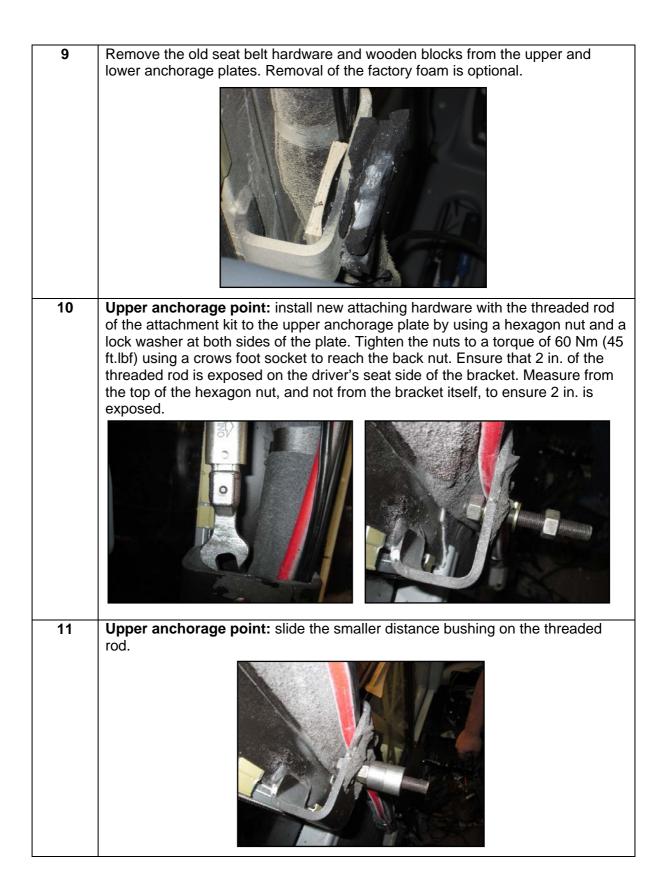
- Park the vehicle safely, apply the parking brake, stop the engine, switch off all systems and turn off the master switch on the dashboard.
- Put a "DO NOT OPERATE" tag on the instrument panel.
- Read the entire procedure before beginning to work.
- Observe safe shop practices at all times.

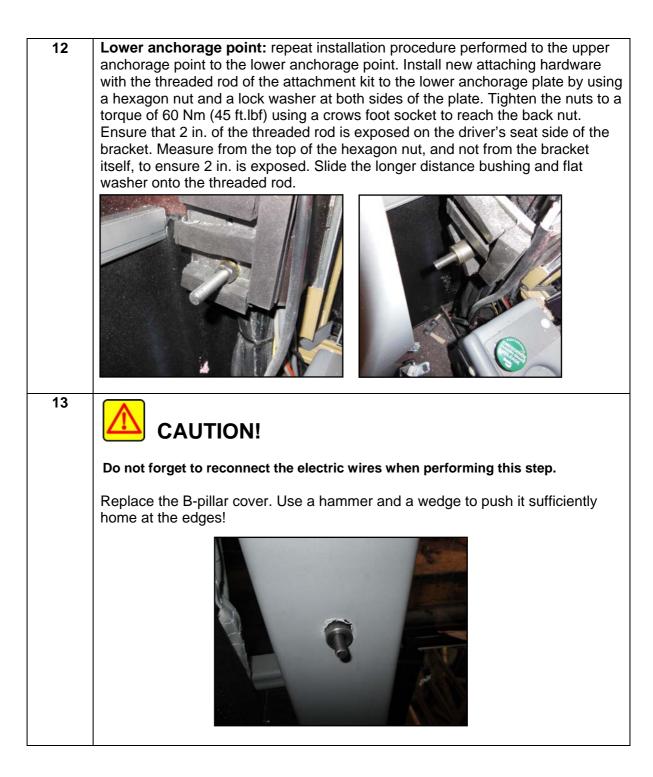
4. To install new attachment kit:

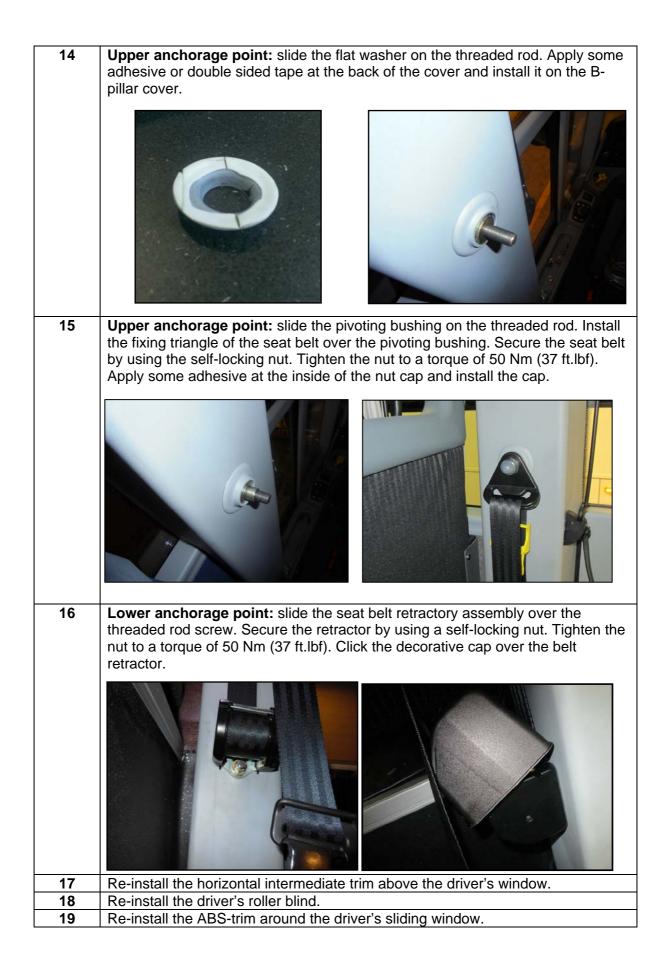
Step	Action
1	Remove the driver seat belt at its upper and lower anchorage points on the B- pillar.
2	Remove the trim around the driver's sliding window by pulling it loose.
3	Remove the driver's roller blind.
	<image/>











ATTACHMENTS:

None

WARRANTY:

1. Application:

The recall campaign, subject of this Bulletin is applicable to following units:

Model	VIN
TX40	41200 → 41208
TYAE	41100 → 41169
	41175
	41180
TX45	41182→ 41191
	41193 → 41195
	41261

2. <u>Terms and conditions</u>:

Van Hool/ABC-Companies will accept warranty claims for this repair as follows:

Parts:

- Supply: parts will be supplied through regular channels, free of charge.
- Return: none

Labor allowance: 1 hour of labor will be awarded per unit repaired.

Campaign/target date: Service Bulletin issue date + 1,5 year

3. Claim references:

• Job code: M543174H

Claim submission: If there are any questions regarding this campaign, please call ABC Customer Care & Parts Source toll-free for guidance on 1-877-427-7278. Listen for the prompts for warranty and select that option.

INFORMATION HANDLING:

Important supplements to and modifications of the technical information not yet included in the Van Hool manuals are communicated by means of Service Bulletins.

File the Service Bulletins at the back of your manual, in numerical order.

To make sure that you will be reminded of the Bulletins that have appeared in the meantime while paging the manual, mark the pages concerned by hand with the Service Bulletin number.